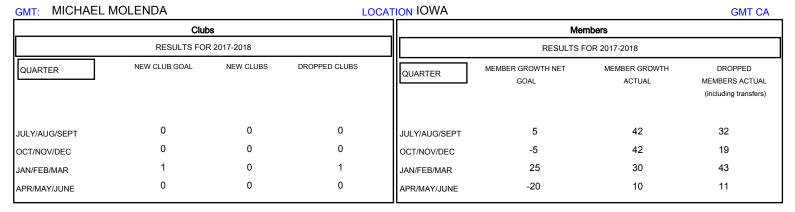
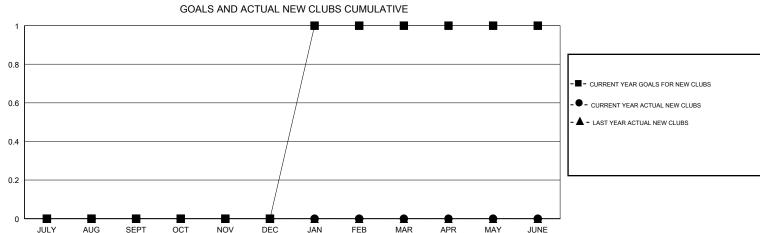


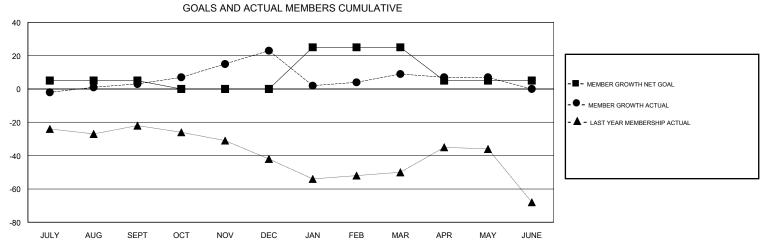
MONTHLY MEMBERSHIP PROGRESS REPORT

District 9 NE

Results as of: 05/31/2018







DROPPED CLUBS: 1		32 CLUBS OF 46 ADDED 1 OR MORE NEW MEMBERS	GENDER DISTRIBUTION MALE 1,075 (79.39%) FEMALE 279 (20.61%)	
DROPPED MEMBERS			Women Percentage Fiscal Year Goal: 22%	
DECEASED	11	CLICK HERE FOR CUMULATIVE MEMBERSHIP DATA	TOTAL FAMILY UNIT MEMBERS	157
CLUB CANCELLED	15			80
OTHER	79		FAMILY MEMBERS PAYING HALF DUES	
TOTAL	105			